

# Future Technology Devices International Ltd Application Note AN\_243 FT312D USB Host to UART Cable Application

Document Reference No. FT\_000839 Version 1.0 Issue Date: 2013-05-21

This application note illustrates how to develop a USB host to UART/RS232 cable for Android Open Accessory. The FT312D USB to serial UART converter chip will be used on this Android application.

Future Technology Devices International Limited (FTDI) Unit 1,2 Seaward Place, Glasgow G41 1HH, United Kingdom Tel.: +44 (0) 141 429 2777 Fax: + 44 (0) 141 429 2758 E-Mail (Support): support1@ftdichip.com Web: http://www.ftdichip.com Copyright © 2013 Future Technology Devices International Limited



## **Table of Contents**

1	In	troduction	2	
1	.1	Block Diagram	.2	
1	.2	FT312D Feature	2	
2	Ар	plication Examples	4	
2	.1	USB to RS232	4	
2	.2	USB to RS485	4	
2	.3	USB to RS422	.5	
3	Re	ference Schematic	6	
4	Ma	nufacture Tool and Software Development	7	
5	Ac	ronyms and Abbreviations	8	
6	Со	ntact Information	9	
Ap	Appendix A - List of Figures and Tables10			
Ар	Appendix B - Revision History 11			



## **1** Introduction

The FT312D is a dedicated USB Full Speed host bridge chip that has been designed specifically to support Android Open Accessory protocol. The FT312D connects to a USB device on the Android platform, establishes the USB connection, enumerates Open Accessories, and then provides a bridge from the USB host port to a UART interface. All necessary USB and Android Open Accessory protocol is incorporated in the FT312D, so that designers can quickly and easily establish a USB connectivity link and have a basic UART (RXD, TXD, RTS, CTS signals) interface for their end systems.

Android Open Accessory Protocol is supported in Android Honeycomb (3.1) and later versions, with the benefit that data can be transmitted and received without additional driver support. This document gives a brief introduction to the features and applications of the FT312D (USB Android Host chip), and demonstrates the USB to UART bridge function. A cable application is used as the specific example.

## 1.1 Block Diagram

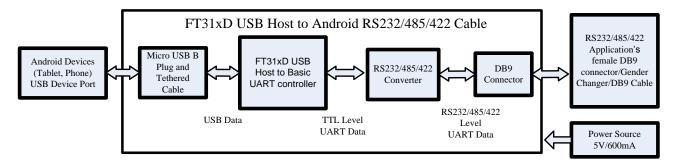


Figure 1 USB Host to Android RS232/485/422 Cable

### 1.2 FT312D Feature

- Suitable for use on any Android platform supporting Android Open Accessory Mode (Typically 3.1 onwards, however some platforms may port Open Accessory Mode to version 2.3.4)
- Basic UART interface with RXD, TXD, RTS, CTS pins option.
- Provide general HyperTerm UART utility; easily adaptable to a console function.
  - Support CTS/RTS Flow control
  - Support Baud from 300 to 921600 with CTS/RTS flow control
  - Support Baud from 300 to 115200 without flow control
  - Save file and Send file functions
- FT312D large UART RX buffer size of 5512 bytes for enhanced UART performance. (FT311D RX buffer is 512Byte)
- USB Plug and Play
- Provide power source to the Android device via the Y-cable configuration.
- USB 2.0 Full Speed compatible.
- USB error and over current indicator.



• Suitable for TTL, RS232, RS422, or RS485 depending on the transceiver used in conjunction with the FT312D.

FT312D data sheet may be downloaded from: http://www.ftdichip.com/Support/Documents/DataSheets/ICs/DS\_FT312D.pdf



## 2 Application Examples

The following sections illustrate possible applications of the FT312D.

## 2.1 USB to RS232

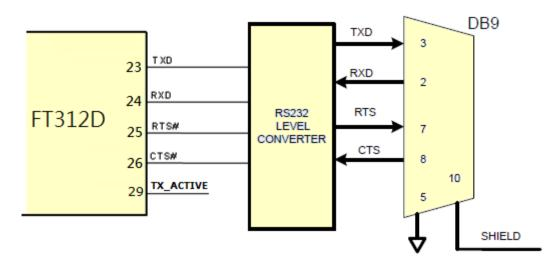


Figure 2 Application Example Showing USB to RS232

#### 2.2 USB to RS485

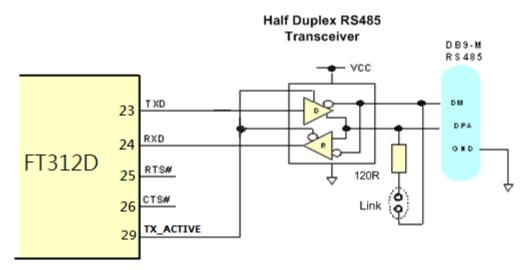


Figure 3 Application Example Showing USB to RS485



#### 2.3 USB to RS422

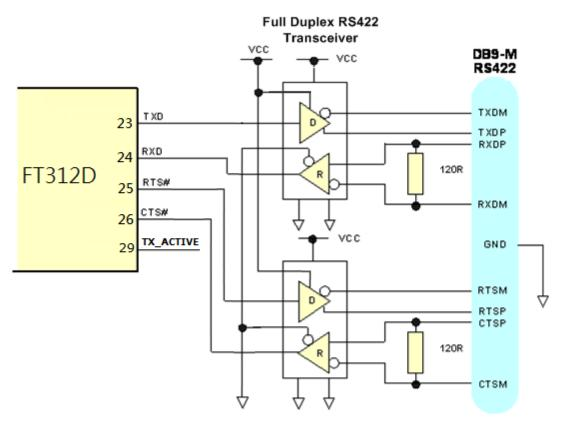


Figure 4 Application Example Showing USB to RS422



#### **3** Reference Schematic

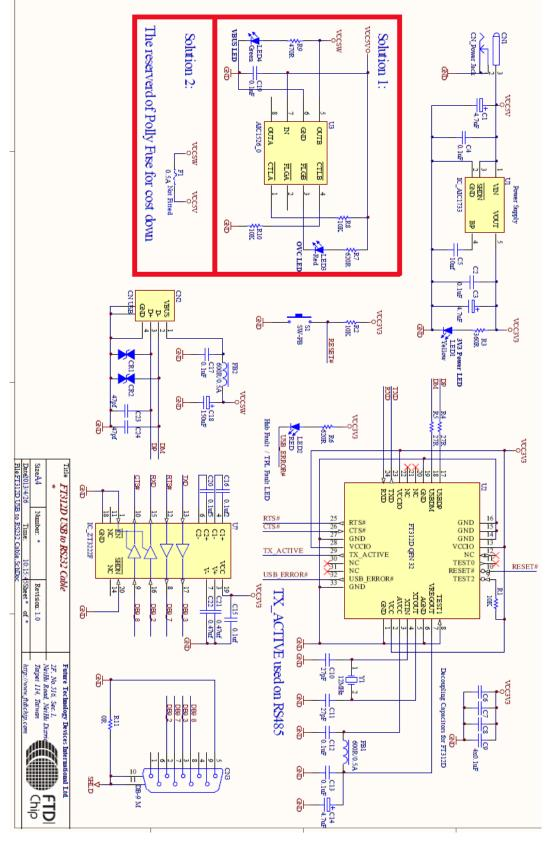


Figure 5 FT312D USB to RS232 Reference schematic



#### 4 Manufacture Tool and Software Development

The manufacture configuration utility may be downloaded from: <u>http://www.ftdichip.com/Support/Utilities/FT312D\_Configuration\_V010000.zip</u>

And the user guide, AN\_236 User Guide for FT312D Configuration, is available for download at: <u>http://www.ftdichip.com/Support/Documents/AppNotes/AN\_236\_UserGuide\_for\_FT312D\_Configuration\_Utility.pdf</u>

FTDI provide the Android Open Accessory Hyperterm utility via Google Play. Reference software is provided free of charge, as-is, with no warranties or guarantees.

https://play.google.com/store/search?q=pub:Future Technology Devices International Ltd

A complete user manual is available for download at:

http://www.ftdichip.com/Support/Documents/AppNotes/AN\_241\_FTDI\_AOA\_HyperTerm\_User Manual.pdf

 Critical: Note that the reference software and production version of the FT312D were developed so that the Android device strings correlate. If customers are interested in providing their own Hyper Terminal application software with addition feature and benefits, then it is critical that these strings correlate for proper functionality. Further reference material is provided below if designers choose this type of development.

A complete programmer guide, following the Standard Google Android Open Accessory Protocol is available for download at: <u>http://www.ftdichip.com/Support/Documents/ProgramGuides/FT31xD\_Android\_programmer\_g\_uide(FT\_000532).pdf</u>

FTDI also provide sample code for an Android Open Accessory application that may be downloaded from:

http://www.ftdichip.com/Support/SoftwareExamples/Android/Android.zip

http://www.ftdichip.com/Support/Documents/AppNotes/AN 208 FT31xD Demo APK User G uide.pdf

Additional reference material may also be found at the links below.

- Google Android Open Accessory ADK: <u>http://developer.android.com/tools/adk/index.html</u>
- FTDI Chip's Android Support Page: <a href="http://www.ftdichip.com/Android.htm">http://www.ftdichip.com/Android.htm</a>



## **5** Acronyms and Abbreviations

Terms	Description
ADK	Accessory Development Kit
Android	Linux-based operating system designed primarily for touch screen mobile devices
ΑΟΑ	Android Open Accessory
HyperTerm	COM Port Communication Tool
UART	Universal Asynchronous Receiver/Transmitter
USB	Universal Serial bus

**Table 1 Acronyms and Abbreviations** 



#### 6 Contact Information

#### Head Office – Glasgow, UK

Future Technology Devices International Limited Unit 1, 2 Seaward Place, Centurion Business Park Glasgow G41 1HH United Kingdom Tel: +44 (0) 141 429 2777 Fax: +44 (0) 141 429 2758

E-mail (Sales)sales1@ftdichip.comE-mail (Support)support1@ftdichip.comE-mail (General Enquiries)admin1@ftdichip.com

#### Branch Office – Taipei, Taiwan

Future Technology Devices International Limited (Taiwan) 2F, No. 516, Sec. 1, NeiHu Road Taipei 114 Taiwan , R.O.C. Tel: +886 (0) 2 8797 1330 Fax: +886 (0) 2 8751 9737

E-mail (Sales) E-mail (Support) E-mail (General Enquiries) tw.sales1@ftdichip.com tw.support1@ftdichip.com tw.admin1@ftdichip.com

#### Branch Office – Tigard, Oregon, USA

Future Technology Devices International Limited (USA) 7130 SW Fir Loop Tigard, OR 97223-8160 USA Tel: +1 (503) 547 0988 Fax: +1 (503) 547 0987

E-Mail (Sales) E-Mail (Support) E-Mail (General Enquiries) us.sales@ftdichip.com us.support@ftdichip.com us.admin@ftdichip.com

#### Branch Office – Shanghai, China

Future Technology Devices International Limited (China) Room 1103, No. 666 West Huaihai Road, Shanghai, 200052 China Tel: +86 21 62351596 Fax: +86 21 62351595

E-mail (Sales) E-mail (Support) E-mail (General Enquiries)

<u>cn.sales@ftdichip.com</u> <u>cn.support@ftdichip.com</u> <u>cn.admin@ftdichip.com</u>

#### Web Site

http://ftdichip.com

System and equipment manufacturers and designers are responsible to ensure that their systems, and any Future Technology Devices International Ltd (FTDI) devices incorporated in their systems, meet all applicable safety, regulatory and system-level performance requirements. All application-related information in this document (including application descriptions, suggested FTDI devices and other materials) is provided for reference only. While FTDI has taken care to assure it is accurate, this information is subject to customer confirmation, and FTDI disclaims all liability for system designs and for any applications assistance provided by FTDI. Use of FTDI devices in life support and/or safety applications is entirely at the user's risk, and the user agrees to defend, indemnify and hold harmless FTDI from any and all damages, claims, suits or expense resulting from such use. This document is subject to change without notice. No freedom to use patents or other intellectual property rights is implied by the publication of this document. Neither the whole nor any part of the information contained in, or the product described in this document, may be adapted or reproduced in any material or electronic form without the prior written consent of the copyright holder. Future Technology Devices International Ltd, Unit 1, 2 Seaward Place, Centurion Business Park, Glasgow G41 1HH, United Kingdom. Scotland Registered Company Number: SC136640



## Appendix A - List of Figures and Tables

List of Figur	res	
Figure 1 U	USB Host to Android RS232/485/422 Cable	2
Figure 2 A	Application Example Showing USB to RS232	4
Figure 3 A	Application Example Showing USB to RS485	4
Figure 4 A	Application Example Showing USB to RS422	5
Figure 5 F	FT312D USB to RS232 Reference schematic	6

#### List of Tables

Table 1 Acronyms and Abbreviations	. 8
------------------------------------	-----



## **Appendix B - Revision History**

**Revision History** 

Version 1.0 Initial Release

21<sup>st</sup> May, 2013